INTRAVASCULAR THERAPIES

2

RANGE

Totally Implantable Vascular Access Devices (TIVADs) PRODUCT GUIDE



WHY CHOOSE VYGON?





PATIENT CARE LIES AT THE HEART OF WHAT WE DO









CONTENTS

Totally implantable vascular access devices (TIVADs)	4
TIVAD selection tool	5
poly site ™ 4000	_ 6
see site ™ 4000	_ 6
poly site ™ 3000	_ 7
see site ™ 3000	_ 7
poly site ™ 2000	8
see site ™ 2000	8_
poly site™ and see site™ kit composition	10
poly site ™	10
seesite™	10
poly site ™ISP	10
Your Trusted Partner	12
Introducing Vygon's safety Huber needles	13

OUR SERVICE OFFERING



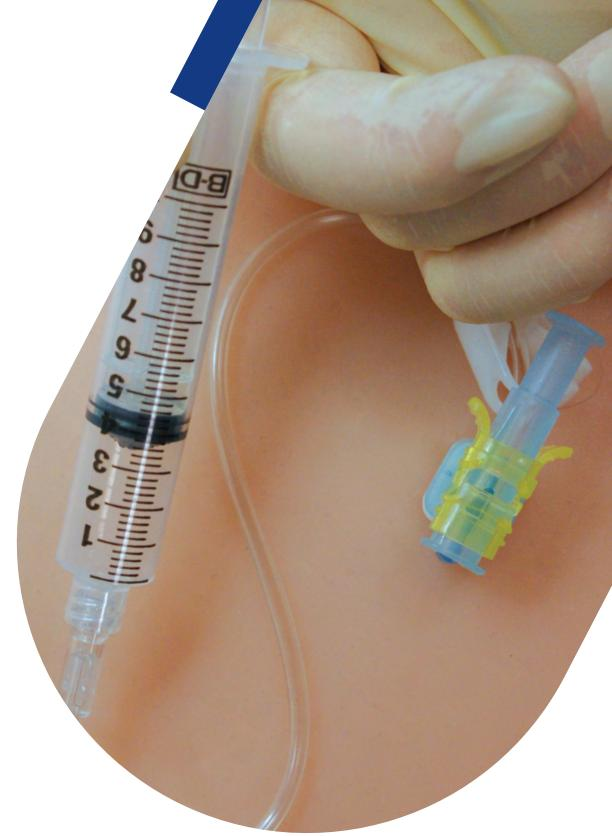
Customer Service & Technical Support

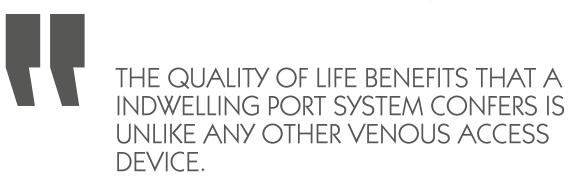
Talk through your enquiry with our dedicated Teams.



Education & Training

We offer our customers a variety of valuable and comprehensive training options to help you, and your teams, meet your training requirements.





Ram Kasthuri, Interventional Radiologist, Gartnavel General Hospital



Totally implantable vascular access devices (TIVADs)

As vascular access experts, we work closely with clinicians and their patients to ensure that our products combine the ideal dwell time – whether that's short, medium or long-term – with ease of use, effectiveness and value for money.

Our range of TIVADs are specifically designed as totally implantable vascular access devices to deliver secure, long-term intermittent IV therapy.

With a focus on patient comfort during a variety of treatments including chemotherapy, parenteral nutrition, antibiotics, pain management, fluids and blood sampling, we provide solutions for both paediatric and adult patients.

Lightweight and safe

The hybrid combination of titanium and polyoxymethylene (POM) in our polysite^M and seesite^M TIVADs produces a lightweight device that's also safer than a full plastic TIVAD. With polysite^M and seesite^M there's no risk of particulate formation from the Huber needle scratching the reservoir base. Plus a smooth surface also means less dead space for bacterial ingress.

With the addition of unique radiopaque marking with maximum flow rate and identification in see**site**[™], the TIVAD positioning and fluid rate is instantly detectable by x-ray.

Perfect placement

All Vygon TIVADs are available with a variety of insertion kit accessories to ensure the right placement is achieved first time using the preferred procedure.



The poly**site**™ range is sterlised by ethylene oxide. poly**site**™ is a registered trademark of PEROUSE MEDICAL.



TIVAD selection tool

For patients requiring long-term, intermittent IV therapy. Choose from standard, mini, micro or low profile implantable TIVADs.

	Standard hybrid TIVAD for adults	Mini hybrid TIVAD for adults and paediatrics	Micro hybrid TIVAD for paediatrics and PICC TIVAD
	poly site™ 4000 see site™ 4000	poly site™ 3000 see site™ 3000	poly site™ 2000 see site™ 2000
Description	Large, lightweight, hybrid TIVAD with titanium reservoir and POM casing. Ergonomic shape for ease of insertion into the skin pocket.	Standard, lightweight, hybrid TIVAD with titanium reservoir and POM casing, Ergonomic shape for ease of insertion into the skin pocket.	Small, lightweight, hybrid TIVAD with titanium reservoir and POM casing, Ergonomic shape for ease of insertion into the skin pocket.
Flow	325psi max 5mL/s with 19 or 20G CT Huber needle.	325psi max 3mL/s with 20 or 22G CT Huber needle.	325psi max 1mL/s with 20 or 22G CT Huber needle.
Suitable for	High BMI patients.	Normal BMI patient. Large paediatrics.	Low BMI patient or paediatrics / brachial placement.
Material	Titanium & POM	Titanium & POM	Titanium & POM
Advantages	Lighter than a full titanium TIVAD with less risk of TIVAD migration Less expensive than a full titanium TIVAD CT compatible MRI conditional Safer than a full plastic TIVAD (no risk of particulate formation from huber needle scratching reservoir base. A smooth surface also means less dead space for bacterial ingress).	Lighter than a full titanium TIVAD with less risk of TIVAD migration Less expensive than a full titanium TIVAD CT compatible MRI conditional Safer than a full plastic TIVAD (no risk of particulate formation from huber needle scratching reservoir base. A smooth surface also means less dead space for bacterial ingress).	Lighter than a full titanium TIVAD with less risk of TIVAD migration Less expensive than a full titanium TIVAD CT compatible MRI conditional Safer than a full plastic TIVAD (no risk of particulate formation from huber needle scratching reservoir base. A smooth surface also means less dead space for bacterial ingress).
Insertion technique	Surgical, standard MST or long MST kit. US-guided insertion kit with Raulerson blood-loss device (see site [™] only).	Surgical, standard MST or long MST kit. US-guided insertion kit with Raulerson blood-loss device (see site [™] only).	Surgical, standard MST or long MST kit. US-guided insertion kit with Raulerson blood-loss device (see site [™] only).
Catheter material	Silicone or PUR catheter	Silicone or PUR catheter	Silicone or PUR catheter
Catheter Fr	Si - 7.2 / 9.5Fr PUR - 6.9 / 8 / 9Fr (6.9Fr poly site [™] only)	Si - 6.5 / 7.2Fr PUR - 6.9Fr	Si - 5 / 6 / 6.5Fr PUR - 5 / 6Fr (6Fr poly site [™] only)
Connected/	Catheter preconnected or not	Catheter preconnected or not	Catheter preconnected or not
preconnected	preconnected.	preconnected.	preconnected.
Radiopacity	Unique radiopaque marking with max flow rate identification (see site [™] only).	Unique radiopaque marking with max flow rate identification (see site [™] only).	Unique radiopaque marking with max flow rate identification (see site [™] only).



poly**site™ 4000**

TIVADs for adult patients Standard hybrid construction with titanium and POM^(†)




- Profile-shaped design
- Easy to connect
- Titanium-POM^(†) combination: low weight
- Titanium reservoir: compatible with antineoplastic agents
- Radiopaque connecting ring
- MRI conditional^(§) & CT compatible



TIVAD features

TIVAD type	Adult	Septum diameter	12.1mm	
Materials	POM ^(†) + titanium	Weight	7.6g	
Base diameter	30.8 × 22.6mm	TIVAD height	12.2mm	



ISP: Peel-away sheath introducer

4: 4000 series

1: preconnected 0: not preconnected

1: polyurethane catheter 0: silicone catheter

8:8Fr introducer

see**site[™] 4000**

Unique and innovative radiopaque marking

- Radiopaque marking detectable by x-ray
- Silicone filled suture holes
- Each graduation = 1 mL/s
- Radiopaque connecting ring
- Easy to check correct positioning



5 mL/s^(††)



Correct TIVAD position^(††)



(†) Polyoxymethylene. (§) See poly**site™** & See**site™** IFUs. (††) Non contractual pictures. The poly**site™** range is sterilised by ethylene oxide. poly**site™** is a registered trademark of PEROUSE MEDICAL.





TIVADs Produ t Guide

poly**site™ 3000**


TIVADs for adults and paediatric patients Standard hybrid construction with titanium and POM^(†)



- Profile-shaped design
- Easy to connect
- Titanium-POM^(†) combination: low weight
- Titanium reservoir: compatible with antineoplastic agents
- Radiopaque connecting ring
- MRI conditional^(§) & CT compatible



TIVAD type	Adult	Septum diameter	10.5mm
Materials	POM ^(†) + titanium	Weight	5.0g
Base diameter	25.8 × 20.9mm	TIVAD height	10.1mm



Max 325psi

& 3mL/s with

20G or 22G

CT Huber

needle

see**site[™] 3000**

Unique and innovative radiopaque marking

- Radiopaque marking detectable by x-ray
- Silicone filled suture holes
- Each graduation = 1 mL/s
- Radiopaque connecting ring



3 mL/s





poly**site™ 2000**

TIVADs for paediatric patients and brachial placement Standard hybrid construction with titanium and POM^(†)



- Good stability
- Minimum weight
- Flat lateral edges for good adherence
- Non-traumatic angle
- Radiopaque connecting rings
- Titanium reservoir: compatible with antineoplastic agents
- MRI conditional^(§) & CT compatible



TIVAD features

TIVAD type	Paediatric or adult	Septum diameter	7.8mm
Materials	POM ^(†) + titanium	Weight	2.9g
Base diameter	22.0 × 17.0mm	TIVAD height	8.7mm

2	U	15	ISP

ISP: Peel-away sheath introducer

2:2000 series

1: preconnected

0: not preconnected

1: polyurethane catheter 0: silicone catheter

5: 5Fr introducer

see**site[™] 2000**

Unique and innovative radiopaque marking

- Radiopaque marking detectable by x-ray
- Silicone filled suture holes
- Each graduation = 1 mL/s
- Radiopaque connecting ring



(†) Polyoxymethylene. (§) See I.F.U. The poly**site™** range is sterilised by ethylene oxide, poly**site™** is a registered trademark of PEROUSE MEDICAL.



TIVADs Product Guide

polysite™ 4000 Silicone catheters

Vygon codes	Insertion kit	Kit number (see page 13)	Introducer sheath (Fr)	Catheter size (Fr)	Length (cm)	Preconnected catheter
VPE4008	Surgical	2	8	7.2	60	No
VPE40010	Surgical	2	10	9.5	60	No
VPE4008ISP	MST	4	8	7.2	60	No
VPE4108ISP	MST	4	8	7.2	60	Yes
VPE40010ISP	MST	4	10	9.5	60	No
VPE4008SEE	see site ™	6	8	7.2	60	No
VPE40010SEE	see site ™	6	10	9.5	60	No

seesite[™] 4000 Polyurethane catheters

Vygon codes	Insertion kit	Kit number (see page 13)	Introducer sheath (Fr)	Catheter (Fr)	Length (cm)	Preconnected catheter
VPE4017	Surgical	2	7	6.9	60	No
VPE4018	Surgical	2	8	8	60	No
VPE4017ISP	MST	4	7	6.9	60	No
VPE4018ISP	MST	4	8	8	60	No
VPE4019ISP	MST	4	9	9	60	No
VPE4018SEE	see site ™	6	8	8	60	No

polysite™ 3000 Silicone catheters

Vygon codes	Insertion kit	Kit number (see page 13)	Introducer sheath (Fr)	Catheter size (Fr)	Length (cm)	Preconnected catheter
VPE3007	Surgical	2	7	6.5	60	No
VPE3008	Surgical	2	8	7.2	60	No
VPE3007ISP	MST	4	7	6.5	60	No
VPE3107ISP	MST	4	7	6.5	60	Yes
VPE3008ISP	MST	4	8	7.2	60	No
VPE3108ISP	MST	4	8	7.2	60	Yes
VPE3007SEE	see site ™	6	7	6.5	60	No
VPE3008SEE	see site ™	6	8	7.2	60	No

seesite™ 3000 Polyurethane catheters

Vygon codes	Insertion kit	Kit number (see page 13)	Introducer sheath (Fr)	Catheter (Fr)	Length (cm)	Preconnected catheter
VPE3017	Surgical	2	7	6.9	60	No
VPE3017ISP	MST	4	7	6.9	60	No
VPE3117ISP	MST	4	7	6.9	60	Yes
VPE3017SEE	see site ™	6	7	6.9	60	No

polysite[™] 2000 Silicone catheters

Vygon codes	Insertion kit	Kit number (see page 13)	Introducer sheath (Fr)	Catheter size (Fr)	Length (cm)	Preconnected catheter
VPE2005ISP	MST	3	5	5	60	No
VPE2007ISP	MST	4	7	6.5	80	No
VPE2005SEE	see site ™	5	5	5	60	No

seesite[™] 2000 Polyurethane catheters

Vygon codes	Insertion kit	Kit number (see page 13)	Introducer sheath (Fr)	Catheter (Fr)	Length (cm)	Preconnected catheter
VPE2015	Surgical	2	5	5	60	No
VPE2015ISP	MST	3	5	5	60	No
VPE2016ISP	MST	4	6	6	80	No



polysite[™] and seesite[™] kit composition

Insertion kit accessories



For Modified Seldinger and US-guided venipuncture technique:

see**site**™

Includes safety Huber needle, echogenic puncture needle and Raulerson device.



In addition to the accessories all kits contain: a TIVAD, a radiopaque catheter and two connection rings (only one for preconnected references).

The polysite[™] range is sterilised by ethylene oxide. polysite[™] is a registered trademark of PEROUSE MEDICAL.



TIVADs Product Guide

Technique	Surgical	Modified Seldinger (ISP)		For Modified Seldinger and US-guided venepuncture technique	
Kit	2	3	4	5	6
Straight Huber needle	22G	22G	22G	22G	22G
Vein pick	Yes	Yes	Yes	Yes	Yes
Flushing device preconnected to the catheter (only for non preconnected references)	Yes	Yes	Yes	Yes	Yes
Peelable introducer	-	12cm	17cm	12cm	17cm
J guidewire marked every 10cm	-	0.018''/ 40cm	0.035''/ 60cm	-	-
Puncture needle	-	-	-	0.018''/ 40cm	0.035''/ 60cm
Tunnelling device	-	Ø2mm / 18cm	Ø2.5mm / 23cm	Ø2mm / 18cm	Ø2.5mm / 23cm
Syringe	-	10mL	10mL	10mL	10mL
Raulerson device	-	-	-	Yes	Yes
Civ-Flex™ (Probe sheath, elastic bands, gel)	_	_	_	Yes	Yes
Safety Huber needle compatible with pressure injection PPS [™] CT	-	-	-	22G / 20mm	20G / 20mm





Your Trusted Partner

Complementing our comprehensive TIVAD range is Vygon's expertise in vascular access training and education. We prioritise the development of our learning resources and up-to-date information, which we consider vital in supporting you and your patients.

Training & education to suit you

We offer a variety of training options ranging from local sessions facilitated by your Product Specialist to peer led study days and workshops with our Clinical Nurse Educators, with plenty of options to gain 'hands-on' experience.

With careers that have seen them excel in their healthcare professions, our Clinical Nurse Educators are ideally placed to provide an appreciation and understanding of the practicalities of vascular access and to share that knowledge. As authors of published peer-reviewed papers and regular participants in prominent National and International IV organisations and forums, they are the ideal partners to support you with delivering best practice.

Our regional workshops provide an in-depth training session on device insertion, care and maintenance. The course will take you through anatomy and physiology, device selection, insertion best-practice plus care and maintenance of devices in line with National guidelines. These sessions include the use of hands-on training aids and manikins so that you can be declared competent in the use of the product in a simulated environment. You can then return to your hospital ready to be supervised and declared competent in a clinical setting by your hospital training teams and by our Clinical Nurse Educators.



TIVADs Product Guide

Introducing Vygon's safety Huber needles

Complementary product range

As vascular access experts, we know how important it is for patients and clinicians, that the combination of totally implantable vascular access devices (TIVADs) and Huber needles maximises treatment effectiveness and minimises risks.

Key qualities in the design of our Huber needles include safety features which protect against needlestick injuries and minimise the risk of occlusion after the needle is withdrawn.

Other benefits include ease of use with single-hand activation and a simple, straight-forward withdrawal process.

In addition to the comprehensive benefits in our poly**perf[™]safe** Huber needle, the Vygon range features needles with special features to address particular clinical needs. They are:

- PPS **flow** +[™] single-handed removal plus automatic positive pressure helps to reduce catheter occlusion
- PPSCT[™] power injection compatible Huber needle for use with contrast agents.
- PPS nano Low profile safety Huber needle compatible with CT injection

Safe and secure

Our polyfilm securement dressing is specially designed to ensure the Huber needles remain in place. They feature an adhesive central window to ensure easy removal without displacing the needle.



OUR COMMITMENT TO THE ENVIRONMENT

Vygon UK has been working towards creating a sustainable future for many years and we are a Carbon Neutral Company. We believe that sustainability isn't just about meeting current needs, but more importantly, it is about ensuring we are here for the long term and are paving the way for a bright tomorrow. We strive to deliver enhanced Corporate Social Responsibility (CSR), ensuring we manage the social, economic, and environmental effects of Vygon UK's operations responsibly in line with public expectations.



DISCOVER OUR JOURNEY scan with your smart device

REFERENCES

1 Biomatech study n°148381 - 28 june 2012 - p.64-66.





AN IMPLANTABLE PORT IS A ONE STOP SHOP FOR VENOUS ACCESS -ALLOWS INTRAVENOUS CONTRAST FOR SCANS, BLOOD SAMPLING AND MOST IMPORTANTLY TREATMENT ADMINISTRATION. IT SHOULD BE THE PREFERRED OPTION WHERE SUITABLE



Ram Kasthuri, Interventional Radiologist, Gartnavel General Hospital

FOR FURTHER INFORMATION, PLEASE CONTACT: info@vygon.co.uk

The specifications shown in this leaflet are for information only and are not, under any circumstances, of a contractual nature. This brochure has been printed on responsibly sourced and sustainable material. To help us reduce our carbon footprint all of our literature is available electronically either from your Product Specialist, on our website or by emailing info@vygon.co.uk

VYGON (UK) LTD, THE PIERRE SIMONET BUILDING, V PARK, GATEWAY NORTH, LATHAM ROAD, SWINDON, WILTSHIRE SN25 4DL RECEPTION: +44 (0)1793 748800 WWW.VYGON.CO.UK



🖌 in 🗖 🙆 @vygonuk