



### WHY CHOOSE VYGON?



OVER
60
YEARS
EXPERIENCE

# PATIENT CARE LIES AT THE HEART OF WHAT WE DO









### **CONTENTS**

Why choose Vygon?	2
Haemodynamic management	3
Multi <b>cath</b> ™ and Mulit <b>star</b> ™	4
Maximise your options minimise your risk	6
Vygon CVC Vyset procedure packs	9
Leader <b>cath</b> <sup>TM</sup> Arterial	8
Leaderflex	8
Mostcare Up	9
Our commitment to the environment	10
References	10
Full product range and ordering codes	11

### **OUR SERVICE OFFERING**



### Customer Service & Technical Support

Talk through your enquiry with our dedicated Teams.



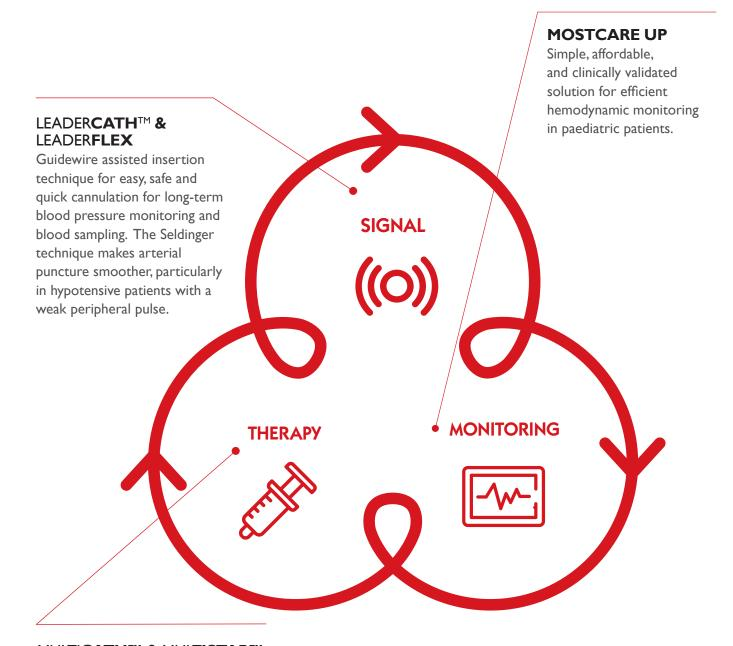
### **Education & Training**

We offer our customers a variety of valuable and comprehensive training options to help you and your teams meet your training requirements.

### HAEMODYNAMIC MANAGEMENT

### VYGON'S OFFERING IS BUILT ON THREE KEY PILLARS:

### SIGNAL, MONITORING & THERAPY



#### MULTICATH™ & MULTISTAR™

Central venous catheters specifically designed for the treatment of paediatric patients. All catheters are available in a choice of customised insertion packs.

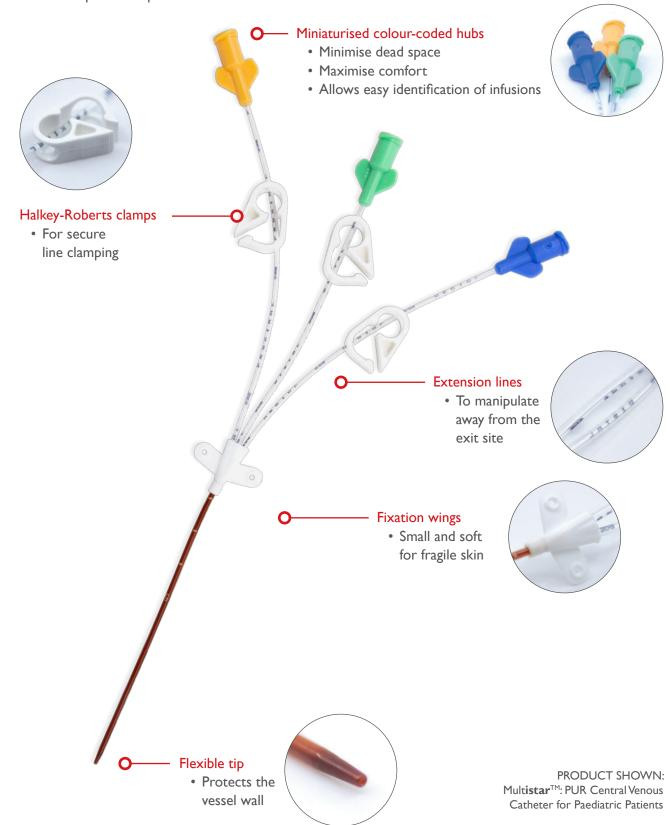
MAKE YOUR CHOICES WITH CONFIDENCE, MAKE YOUR CHOICES WITH CARE...



### multicath™ and multistar™

### SUPERIOR INSERTION BY DESIGN

Multicath™ and Multistar™ paediatric central venous catheters (CVC) have been specifically designed for the treatment of paediatric patients.

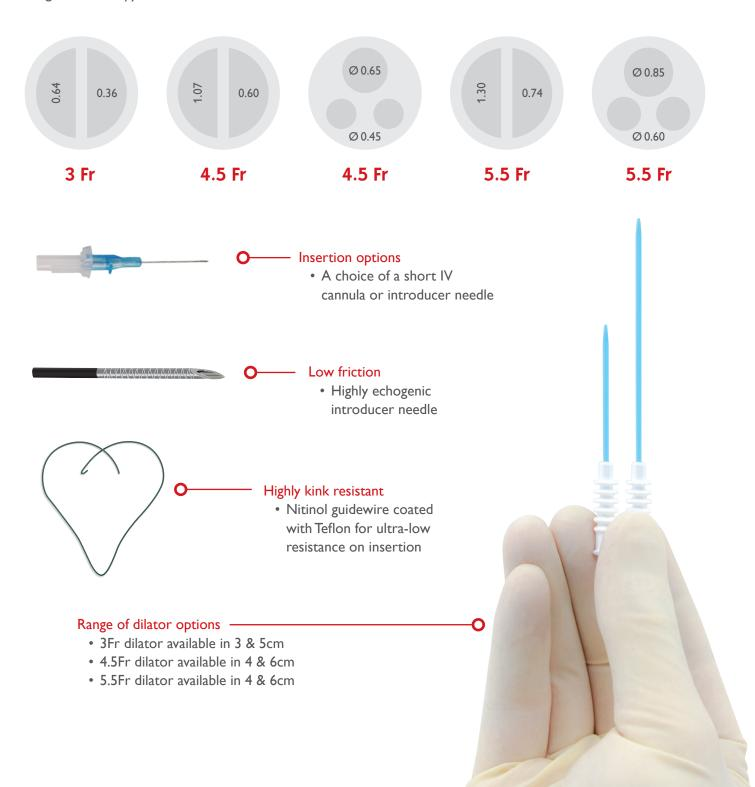


### Choose your catheter with confidence, choose your catheter with care:

- Multicath™: Modern Polyurethane catheters
- Multistar™: Next generation of paediatric central venous catheters incorporating the antimicrobials Rifampicin and Miconazole to reduce the incidence of both catheter microbial colonisation and related bloodstream infections, giving enhanced performance and safety.

### Choice of catheter lengths and sizes:

Offering clinicians choice when selecting a catheter to suit the size of the child depending on age, weight and therapy needs.





### multistar™

### MAXIMISE YOUR OPTIONS... MINIMISE YOUR RISK

"The cost of CVC associated bloodstream infections is substantial, both in terms of morbidity and in terms of financial resources expended. To improve patient outcome and reduce healthcare costs, strategies should be implemented to reduce the incidence of these infections." <sup>1</sup>

- The active ingredients in Multistar are Rifampicin (a bactericidal antibiotic drug) and Miconazole (antifungal agent).
- The catheter, when in contact with blood, bodily fluids or infusion solutions, releases Rifampicin and Miconazole to the catheter's inner and outer surfaces at a slow and steady rate.
- Suppression of microbial growth in the catheter's biofilm reduces the incidence of catheter associated infections.
- Due to the large reservoir in the catheter's wall, Rifampicin and Miconazole are released for the life of the product (30 days).
- Low risk of bacterial resistance development <sup>2</sup>



# WHAT DOES THE EVIDENCE TELL US?

"The combination of Rifampicin and Miconazole leads to protection against a broad spectrum of microorganisms such as Staphylococci, Enterobacterial and Candida". <sup>3</sup>

Antibiotic-impregnated central venous catheters significantly reduced the risk of bloodstream infections compared with standard and heparin bonded central venous catheters. Widespread use of antibiotic-impregnated central venous catheters could help prevent bloodstream infections in paediatric intensive care units.

# Vygon CVC Vyset Procedure Packs DESIGNED BY YOU

Once you have selected your catheter, you can then support it with the best procedure pack. Our procedure packs are designed to ensure safe catheter placement.... every time.

## MAXIMAL BARRIER EQUALS MAXIMUM PROTECTION



Under arm drape & table cover 75x90cm



Ultrasound probe cover with gel



Pre-filled syringes with saline (10mL Luer lock)



Disposafe
- needle protector



INTERNATIONAL GUIDELINES, CLEARLY DEMONSTRATE THAT USE OF A COMPREHENSIVE PROCEDURE PACK WITH MAXIMUM STERILE BARRIER PROTECTION SIGNIFICANTLY REDUCES THE RISK OF CATHETER RELATED BLOODSTREAM INFECTION.<sup>4-7</sup>



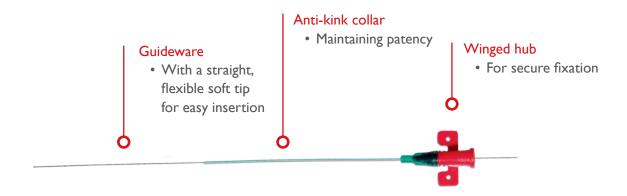


### leader**cath**™Arterial

### SAFE, SIMPLE, SUCCESSFUL ARTERIAL ACCESS

Insertion of arterial lines into small vessels can be technically challenging, particularly if the patient is hypotensive or peripherally vasoconstricted.

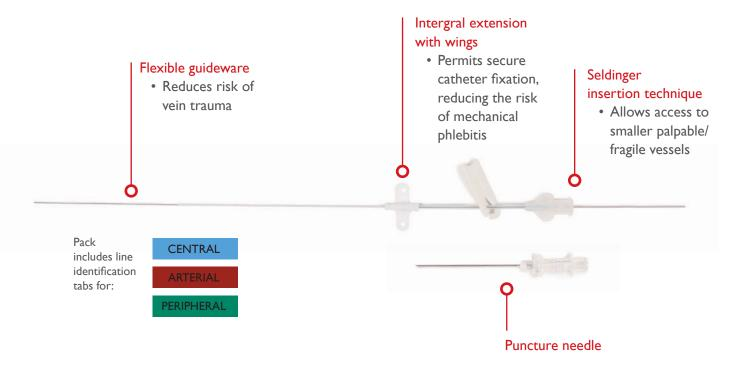
Leadercath Arterial offers the 'classic' Seldinger method. This technique has demonstrated a significantly higher rate of success than the direct threading method.<sup>8</sup>



### leaderflex

### UNIVERSAL CATHETER FOR ARTERIAL CATHETERISATION

Radiopaque polyurethane catheter with fixation wings and an integral extension tube. A family of 22G catheters suitable for arterial catheterisation in children.






### Better, faster decisions...

The Mostcare Up advanced haemodynamic monitor calculates cardiac output and other variables in critically ill children or those undergoing major surgical procedures.




### OUR COMMITMENT TO THE ENVIRONMENT

Vygon UK has been working towards creating a sustainable future for many years and we are a Carbon Neutral Company. We believe that sustainability isn't just about meeting current needs, but more importantly, it is about ensuring we are here for the long term and are paving the way for a bright tomorrow. We strive to deliver enhanced Corporate Social Responsibility (CSR), ensuring we manage the social, economic, and environmental effects of Vygon UK's operations responsibly in line with public expectations.







### **REFERENCES**

- 1 Guidelines for the prevention of intravasation catheter related infections. MMWR August 9 2002, Vol 51/RR-10.
- 2 Schierholz J, Nagelschmidt K, Nagelschmidt M, Lefering R, Yücel N, Beuth J, Antimicrobial central venous catheters in oncology: efficacy of a rifampicin-miconazole-releasing catheter, Anticancer Research 30: 1353-1358, 2010
- 3 Schierholz J, Summary of the issues associated with catheter related blood stream infections with special consideration given to catheters incorporating Rifampicin and Miconazole, 2011.
- 4 Ruth E Gilbert, Quen Mok, Kerry Dwan, Katie Harron, Tracy Moitt, Mike Millar et al. Impregnated central venous catheters for prevention of bloodstream infection in children (the CATCH trial): a randomised controlled trial. www.thelancet.com 2016; 1-11.
- 5 2011 Guidelines for the Prevention of Intravascular Catheter-Related Infections (Center for Disease Control).
- 6 Matching Michigan.
- 7 Pratt R. J., et al. (2007) epic2: National evidence-based guidelines for preventing healthcare-associated infections in NHS hospital in England. Journal of Hospital Infection. 65S, S1-64.
- 8 Reference S. C. Beards, et al. A comparison of arterial lines and insertion techniques in critically ill patients.



### ORDERING CODES

### Paediatric multicath

	Vygon		Catheter		Catheter		Priming vol (mL)		Flow rate (mL/min*)		Guidewire		Introducer needle		Introducer Cannula	Вох
	code	Fr	Length	Ømm	Dist	Med	Prox	Dist	Med	Prox	L (mm)	Ømm	L(mm)	G	G	qty
	157.064	3	6	1.05	0.09	-	0.09	4.4	-	4.4	500	0.3	40	21	24	
	157.084	3	8	1.05	0.08	-	0.08	4.2	-	4.2	500	0.3	40	21	24	
	157.114	3	10	1.05	0.07	-	0.09	3.1	-	3.1	500	0.3	40	21	24	
	157.124	3	12.5	1.05	0.10	-	0.10	3	-	3	500	0.3	40	21	24	]
	157.154	3	15	1.05	0.11	-	0.11	2.3	-	2.3	500	0.3	40	21	24	
	157.204	3	20	1.05	0.15	-	0.13	1.8	-	1.8	500	0.3	40	21	24	
	1202.062	4.5	6	1.5	0.20	-	0.20	22	-	24	400	0.46	40	21	22	
nens	1203.082	4.5	8	1.5	0.22	-	0.22	19	-	22	400	0.46	40	21	22	10
2 Lumens	1203.122	4.5	12.5	1.5	0.25	-	0.25	15	-	18	400	0.46	40	21	22	10
7	1203.202	4.5	20	1.5	0.34	-	0.34	12	-	15	700	0.46	40	21	22	
	1203.302	4.5	30	1.5	0.37	-	0.37	9	-	11	700	0.46	40	21	22	
	157.508	5.5	8	1.8	0.34	-	0.38	46	-	77	400	0.46	40	21	22	
	157.512	5.5	12.5	1.8	0.36	-	0.38	43	-	64	400	0.46	40	21	22	
	157.515	5.5	15	1.8	0.38	-	0.42	39	-	57	400	0.46	40	21	22	
	157.520	5.5	20	1.8	0.43	-	0.45	26	-	46	700	0.46	40	21	22	
	157.530	5.5	30	1.8	0.46	-	0.53	21	-	35	700	0.46	40	21	22	
	1233.062	4.5	6	1.5	0.12	0.11	0.11	14.8	7.1	8.1	400	0.46	40	21	22	
	1233.082	4.5	8	1.5	0.14	0.12	0.12	14.4	6.7	7.5	400	0.46	40	21	22	
	1233.102	4.5	10	1.5	0.16	0.14	0.14	13.5	5.8	6.1	400	0.46	40	21	22	
	1231.122	4.5	12.5	1.5	0.18	0.16	0.16	10	3	4	400	0.46	40	21	22	
S	1233.202	4.5	20	1.5	0.20	0.17	0.17	7.4	2	2.1	700	0.46	40	21	22	
Lumens	1233.302	4.5	30	1.5	0.24	0.19	0.19	5.8	1.5	1.6	700	0.46	40	21	22	10
3 Lur	155.508	5.5	8	1.8	0.22	0.21	0.24	27	16	17	400	0.46	40	21	22	
(*)	155.512	5.5	12.5	1.8	0.24	0.23	0.23	24	12	13	400	0.46	40	21	22	
	155.515	5.5	15	1.8	0.37	0.30	0.36	23	11	11	400	0.46	40	21	22	
	155.520	5.5	20	1.8	0.28	0.26	0.27	20	8.4	8.8	700	0.46	40	21	22	
	155.530	5.5	30	1.8	0.39	0.28	0.29	17	5.5	5.8t	700	0.46	40	21	22	

### Paediatric multistar

	6202.063	4.5	6	1.5	0.2	-	0.2	22	-	24	400	0.46	40	21	22	
2 L	6203.083	4.5	8	1.5	0.22	-	0.22	19	-	22	400	0.46	40	21	22	
	6203.123	4.5	12.5	1.5	0.25	-	0.25	15	-	18	400	0.46	40	21	22	10
	6233.063	4.5	6	1.5	0.12	0.11	0.11	14.8	7.1	8.1	400	0.46	40	21	22	10
3 L	6231.083	4.5	8	1.5	0.14	0.12	0.12	14.4	6.7	7.5	400	0.46	40	21	22	
	6231.123	4.5	12.5	1.5	0.18	0.16	0.16	10	3	4	400	0.46	40	21	22	


### leader**cath**<sup>TM</sup> Arterial

Vygon code	NHSSC	Description	Length (cm)	Size (G)	Box qty
115096	FSQ3877	leader <b>cath</b> ™ Arterial	6	20	20
0115.09	FSQ049	leader <b>cath</b> ™ Arterial	8	20	20

### leaderflex

Vygon code	NHSSC	Description	Length (cm)	Size (G)	Box qty
1212.04	FSQ326	leader <b>flex</b>	4	22	20
1212.06	FSQ327	leader <b>flex</b>	6	22	20





#### FOR FURTHER INFORMATION, PLEASE CONTACT: **info@vygon.co.uk**

The specifications shown in this leaflet are for information only and are not, under any circumstances, of a contractual nature. This brochure has been printed on responsibly sourced and sustainable material. To help us reduce our carbon footprint all  $of our \ literature \ is \ available \ electronically \ either \ from \ your \ Product \ Specialist, on \ our \ website \ or \ by \ emailing \ info@vygon.co.uk$ 

VYGON (UK) LTD, THE PIERRE SIMONET BUILDING, V PARK, GATEWAY NORTH, LATHAM ROAD, SWINDON, WILTSHIRE SN25 4DL RECEPTION: +44 (0)1793 748800 WWW.VYGON.CO.UK







